Short note

The α -decay energies and halflives of 195g,m At and 199 Fr

Y. Tagaya^{1,2}, S. Hashimoto², K. Morita¹, Y.H. Pu¹, T. Ariga^{1,3}, K. Ohta³, T. Minemura⁴, I. Hisanaga⁴, T. Motobayashi⁴, T. Nomura⁵

¹ The Institute of Physical and Chemical Research (RIKEN), Wako-shi, Saitama 351-0198, Japan

² Department of Physics, School of Science, the University of Tokyo, 7-3-1 Hongo, Bunkyo-ku, Tokyo 113-8654, Japan

³ Department of Physics, Faculty of Sciences, Saitama University, Urawa-shi, Saitama 338-8570, Japan

⁴ Department of Physics, Rikkyo University, Toshima-ku, Tokyo 171-8501, Japan

⁵ High Energy Accelerator Research Organization, Tanashi Branch, Tanashi-shi, Tokyo 188-8501, Japan

Received: 26 March 1999 Communicated by J. Äystö

Abstract. The α -decay energy and halflife of $^{195\text{m}}$ At were determined to be 6960 ± 20 keV and 385^{+69}_{-51} ms respectively, on the basis of genetic correlations in the $^{169}\text{Tm}(^{36}\text{Ar}, \alpha 6n)^{195}$ At reaction, while those of $^{195\text{g}}$ At measured simultaneously were 7105 ± 30 keV and 146^{+21}_{-17} ms respectively, reconfirming the previously reported values. A new isotope 199 Fr was also produced and identified in the same way in the $^{169}\text{Tm}(^{36}\text{Ar}, 6n)^{199}$ Fr reaction, yielding $E_{\alpha} = 7655\pm40$ keV and $T_{1/2} = 12^{+10}_{-4}$ ms.

PACS. 23.60.+e nbsp;decay – 25.70.Gh Compound nucleus – 27.80.+w $190 \le A \le 219$

The α -decay of ¹⁹⁵At was first studied by Treytl and Valli [1] and later by Leino [2]. Although possible assignment of the ground-state α -decay was reported in [2], it has not been adopted in recent compilations [3] presumably due to the poor statistics and complicated nature of the observed decays. Moreover, concerning the α -decay from a possible isomer in ¹⁹⁵At expected from the systematic trend of the neighbouring nuclei, only brief report was given in [4], in which no experimental details were described. We have therefore re-investigated ¹⁹⁵At and identified successfully α -decays from both the ground- (g) and isomeric- (m) states produced in the ¹⁶⁹Tm(³⁶Ar, α 6n) reaction. In addition, the first evidence for the α -decay of ¹⁹⁹Fr produced in the ¹⁶⁹Tm(³⁶Ar, 6n) reaction has been found.

The experiment was carried out at the RIKEN Accelerator Research Facility (RARF). In order to use a high intensity beam from the RIKEN ring cyclotron, we employed a rotating target system. Metallic ¹⁶⁹Tm targets of about 0.44 mg/cm² thickness evaporated onto 13 μ m thick Al foils were fixed on a rotating disk, which was 150 mm in diameter and rotated at 600 rpm. In the present setup each piece of the target effectively covered 30°, and there was 30° dead space between two neighbouring targets. A pulsed ³⁶Ar beam with 8.3 ms duty-on and 8.3 ms duty-off periods was used. The bombarding energy and beam intensity were monitored by measuring elastically-scattered ³⁶Ar with a small Si-detector placed at 46.1° with respect to the beam direction. The beam intensity

was $1 \times 10^{12} \text{ s}^{-1}$ on the average, while the beam energy of 273.6 MeV from the cyclotron was degraded through Al foils of proper thickness down to 215 ± 5 MeV at the target position.

Reaction products recoiling out of the target were separated from the primary beam with the gas-filled recoil separator GARIS [5], and were detected with a 300 μ m thick, 64 mm wide and 64 mm high two-dimensional position sensitive detector (PSD) [6] placed at its focal plane. The energy resolution of the PSD was 60 keV at 5.5 MeV, while its position resolutions were 0.18 mm and 0.5 mm in horizontal and vertical directions respectively, for signals with energy higher than 5 MeV. A Si detector of almost the same size placed 0.5 cm behind the PSD was used as a veto counter, which turned out quite effective to reduce backgrounds such as light particles coming into the PSD. A micro-channel-plate (MCP) assembly [6] was also placed 70 cm upstream of the PSD. The data were taken continuously by tagging beam-on or beam-off signals.

In the present analysis, all the PSD signals in coincidence with MCP signals were regarded as evaporation residues (ER), while those without MCP signals were treated as possible α -decay events. Three successive events consisting of ER, first α -decay (α 1), and second α -decay (α 2) in this time sequence were searched on condition that they occured at the same position on the PSD within proper spread at adequate time intervals, Δt_1 and Δt_2 , which are those between the first two and second two

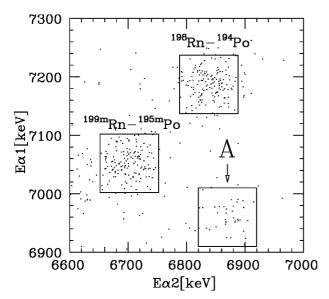


Fig. 1. The $E_{\alpha 1}$ and $E_{\alpha 2}$ from the ER- $\alpha 1$ - $\alpha 2$ correlations with $\Delta t_1 \leq 1.0$ s and $\Delta t_2 \leq 0.5$ s. Group A: ^{195m}At-^{191m}Bi

events respectively. The present assignment is based on the agreement of the α 2-decay properties (E $_{\alpha}$ and T $_{1/2}$) with those known in the literature [3,7,8].

Figure 1 shows the first and second α -decay energies obtained from the ER- α 1- α 2 correlations with $\Delta t_1 \leq 1.0$ s and $\Delta t_2 \leq 0.5$ s. On this condition the unknown correlations (group A) were observed together with the known ¹⁹⁸Rn-¹⁹⁴Po and ^{199m}Rn-^{195m}Po correlations. Since the observed ${\rm E}_{\alpha}$ and ${\rm T}_{1/2}$ of the $\alpha 2$ events in the group A are respectively 6869 ± 20 keV and 156^{+27}_{-20} ms, being in excellent agreement with those of the known α -decay from a $(1/2^+)$ isomer at 242 keV in ¹⁹¹Bi as shown in Table 1, the corresponding $\alpha 1$ events are assigned to originate from the nucleus ¹⁹⁵At mainly produced in the ¹⁶⁹Tm(³⁶Ar, α 6n) reaction. Moreover, the present half life of the $\alpha 1$ event $(385^{+69}_{-51} \text{ ms})$ is reasonably consistent with the value of 225 ms calculated from the semi-empirical formula of [9] which is valid for the s-wave transition, indicating that the $\alpha 1$ decay occurs from a $(1/2^+)$ isomeric state in ¹⁹⁵At. As shown in Table 1, the α -decay energy determined in this work agrees with that reported by Leino et al. [4], while the present value of the halflife is considerably shorter than that given in [4]. The expected number of accidental correlations in the group A was about 0.2.

Figure 2 shows the $E_{\alpha 1}$ - $E_{\alpha 2}$ map obtained from the ER- $\alpha 1$ - $\alpha 2$ correlations with $\Delta t_1 \leq 0.15$ s and $\Delta t_2 \leq 15$ s. In this case, we have adopted those $\alpha 2$ events that were detected only during the beam-off period in order to decrease accidental correlations. The values of E_{α} and $T_{1/2}$ of the $\alpha 2$ events in the group B turned out to be 6323 ± 20 keV and $13.0^{+2.1}_{-1.5}$ s respectively, being in good agreement with those of the known ^{191g}Bi decay as seen in Table 1. We therefore assigned the corresponding $\alpha 1$ events to the decay of ^{195g}At, of which the E_{α} and $T_{1/2}$ values were determined to be 7105±30 keV and 146^{+21}_{-17} ms. The halflife is consistent with the value of 68 ms calculated from the

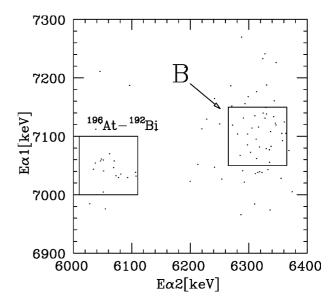


Fig. 2. The $E_{\alpha 1}$ and $E_{\alpha 2}$ from the ER- $\alpha 1$ - $\alpha 2$ correlations with $\Delta t_1 \leq 0.15$ s and $\Delta t_2 \leq 15$ s. Group B: ^{195g}At-^{191g}Bi

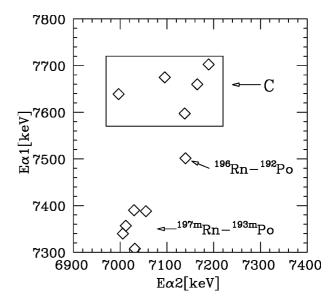


Fig. 3. The $E_{\alpha 1}$ and $E_{\alpha 2}$ from the ER- $\alpha 1$ - $\alpha 2$ correlations with $\Delta t_1 \leq 0.2 \text{ s}$ and $\Delta t_2 \leq 1 \text{ s}$. Group C: ¹⁹⁹Fr-^{195g}At

formula of [9]. The expected number of accidental correlations in the group B was about 1.6.

The present data of the ^{195g}At α -decay agree with those of [2], in which $E_{\alpha} = 7120\pm20$ keV and $T_{1/2} =$ 150±30 ms have been reported. However, another ¹⁹⁵At decay component of $E_{\alpha} = 7190\pm30$ keV and $T_{1/2} =$ 140±50 ms reported in [2] has not been confirmed in this work, although its presence cannot be excluded completely because of a somewhat broader correlation pattern of the group B in Fig. 2. Based on the present results, the excitation energy of ^{195m}At mentioned before is estimated to be 94±40 keV.

Figure 3 shows the $E_{\alpha 1}$ - $E_{\alpha 2}$ map for the ER- $\alpha 1$ - $\alpha 2$ correlations with $\Delta t_1 \leq 0.2$ s and $\Delta t_2 \leq 1$ s. On this con-

Table 1. The α -decay energies (E_{α}) and halflives (T_{1/2}) obtained in present work. All the T_{1/2} were determined by the method of [10]

	Present		Literature	
Nuclide	$E_{\alpha} (keV)$	$T_{1/2}$ (ms)	E_{α} (keV)	$T_{1/2} (ms)$
${}^{195\mathrm{m}}\mathrm{At}$ ${}^{191\mathrm{m}}\mathrm{Bi}$ ${}^{195\mathrm{g}}\mathrm{At}$ ${}^{191\mathrm{g}}\mathrm{Bi}$ ${}^{199}\mathrm{Fr}$	6960 ± 20 6869 ± 20 7105 ± 30 6323 ± 20 7655 ± 40	$\begin{array}{r} 385^{+69}_{-51} \\ 156^{+27}_{-20} \\ 146^{+21}_{-17} \\ 13.0^{+2.1}_{-1.5} \\ 12^{+10}_{-4} \end{array}$	6950 ± 30 [4] 6876 ± 5 [3] 7120 ± 20 [2] 6311 ± 5 [3] -	630^{+320}_{-160} [4] 150±15 [7] 150±30 [2] 12±1 s [3,8]

dition the unknown correlations (group C) were observed together with the known $^{197\mathrm{m}}\mathrm{Rn}^{-193\mathrm{m}}\mathrm{Po}$ and $^{196}\mathrm{Rn}^{-192}\mathrm{Po}$ correlations. Since the measured E_{α} (7117±70 keV) and $\mathrm{T}_{1/2}$ (98 $^{+80}_{-31}$ ms) of the $\alpha 2$ events in the group C agree with those of the $^{195\mathrm{g}}\mathrm{At}$ α -decays obtained in this work, the $\alpha 1$ events are assigned to the $^{199}\mathrm{Fr}$ α -decays. It should be noted here that although the point at $\mathrm{E}_{\alpha 2}\approx7000$ keV in the group C deviates in $\alpha 2$ energy somewhat largely from the other points, we tentatively attribute this point to the same origin, because the decay properties of $\alpha 1$ and $\alpha 2$ in the group C do not change significantly even if it is excluded. The E_{α} and $\mathrm{T}_{1/2}$ of $^{199}\mathrm{Fr}$ are 7655±40 keV and

 12^{+10}_{-4} ms, respectively. The expected number of accidental correlations in the group C was about 0.1.

Two of the authors (Y. T. and T. A.) would like to acknowledge the support of the Junior Research Associate Program of Japan Science and Technology Agency.

References

- 1. W. Treytl and K. Valli, Nucl. Phys. A97, 405 (1967)
- 2. M. Leino, Ph. D. thesis, Dept. of Physics, Univ. of Helsinki (1983)
- For example, see Table of Isotopes, 8th edition, Vol. 2, eds. R.B. Firestone and V.S. Shirley, John Wiley & Sons. INC. (1996)
- 4. M. Leino et al., Acta Physica Polonica **B26**, 309 (1995)
- 5. K. Morita et al., Nucl. Instr. and Meth. B70, 220 (1992)
- M. Kurokawa, Proc. of Tours Symp. on Nucl. Phys. II 1994, eds. H. Utsunomiya et al., (World Scientific Singapore. 1995) p.428
- 7. M. Leino et al., Phys. Rev. **C24**, 2370 (1981)
- 8. E. Coenen et al., Phys. Rev. Lett. 54, 1783 (1985)
- 9. B. Brown, Phys. Rev. C46, 811 (1992)
- 10. K.-H. Schmidt et al., Z. Phys. A316, 19 (1984)